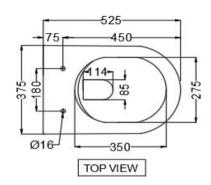
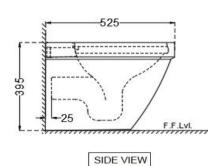
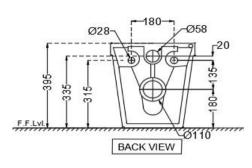
jaquar.com Document No. SNW/SLS/24/955P180UFSM











General Information	
Product Code	SLS-WHT-6955P180UFSM
Brand	Jaquar
Colour	White
Туре	Back To Wall WC
Material	Ceramic - Vitreous China
Product Specification	
Product Dimension	375x525x395 mm
Inner Dimension	275X350 mm
Product Net Weight	28.0 Kg
Product Gross Weight	32.5 kg
Packaging Dimension	550x400x420mm
Outlet	Horizontal
Inlet And Outlet Hole Dimension	Internal diameter of inlet hole dia. Ø 58 ± 3 mm
	External diameter of outlet hole dia. Ø 110 ± 5 mm
Waste Hole Horizontal distance	Vertical distance between the Floor and the centre line of the waste outlet hole ≤ 180 mm
Product Features	White Finish, Blind Installation Rimless Bowl Design, Detachable Slim Seat Cover, Dual Flush-2.8/4.8 LPF Material - Vitreous China (VC) Anti germ glaze,Trapwash.
ACCESSORIES INCLUDED	
UF Soft Close Slim Seat Cover	SLS-WHT-6103UF
Fixing Kit	ZPS-WHT-FB13
Inlet & Outlet gasket	ZPS-WHT-GK01
ACCESSORIES RECOMMENDATION	
Rack bolt	ZPS-SNS-RB07N
Concealed cistern	JCS-WHT-2400S, 2400P, 2400, 2400WS, 2400WP, 2400FS, 2400FP, 2431P, 2431FP, 2431, 2431S, 2431FS

CARE AND CLEANING GUIDELINES

- ¬ Vitreous china sanitary ware products are fragile in nature and need to be handled with care (to avoid personal injury) at all times during its storage, handling, installation and use
- \neg The product is heavy and it is recommended that two persons hold it while it is being fixed.
- ¬ Carefully inspect the new product for damage before installation.
- ¬ Risk of product damage. Over tightening may cause breakage or chipping of vitreous china.
- \neg Risk of external leakage. Do not lift or rock the bowl after placement.
- ¬ Always test your cleaning solution on an inconspicuous area on the product before applying it to the entire surface.
- ¬ Do not allow cleaners to sit or soak on the product.
- ¬ Use a soft, dampened sponge or cloth to clean. Never use abrasive material like a bristle brush or scouring pad.
- \neg Wipe surfaces clean and rinse completely with water immediately after applying cleaners.
- Clean Chrome, stainless steel surfaces once a week. Do not use cleaners containing chloride on chrome, stainless steel. If used, rinse the surface immediately to prevent corrosion.
- \neg Wherever chrome plating is used on the products, use only warm water to clean and then dry with a soft cloth.

QUALITY MANAGEMENT SYSTEM - ISO 9001



DISCLAIMER: Our every effort has been made to ensure factual accuracy, the information presented subject to changes due to requirements in different sites, markets and/ or countries. All dimensions are in mm (Tolerance ± 5 MM). Jaquar reserves the right to make the necessary amendments at any time without prior notice.
For Installation Refer Actual Product